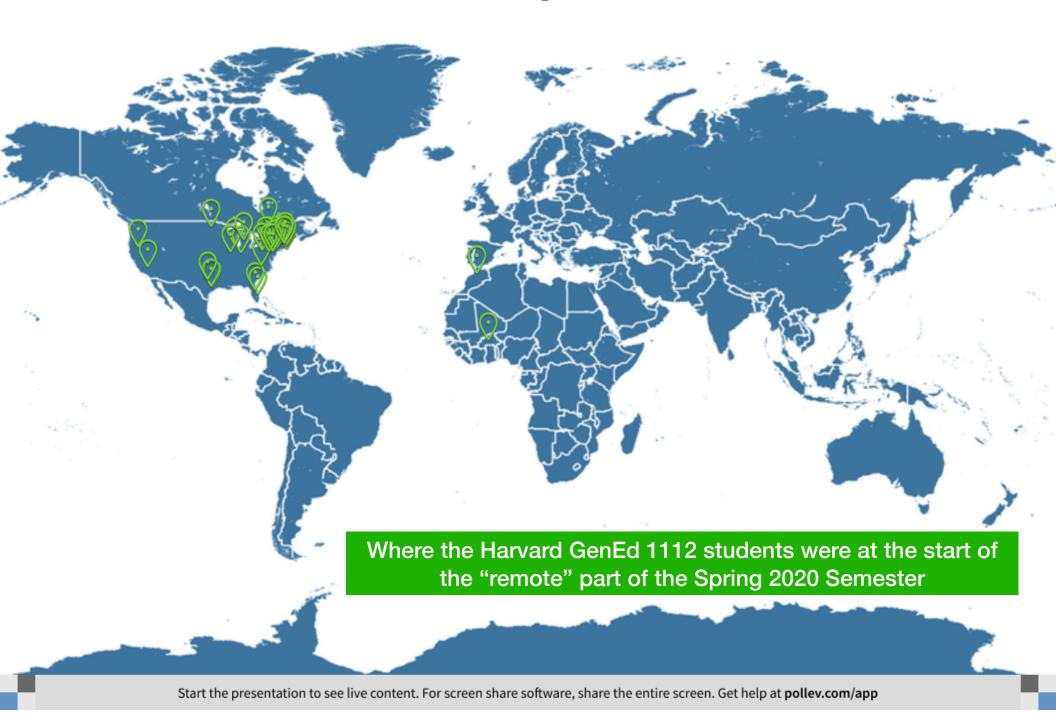
If you would like to participate in live polls today... open the camera app on your phone, scan the QR code, or type PollEV.com/prediction, to get ready.



Where are you now?



Where are you joining from today?



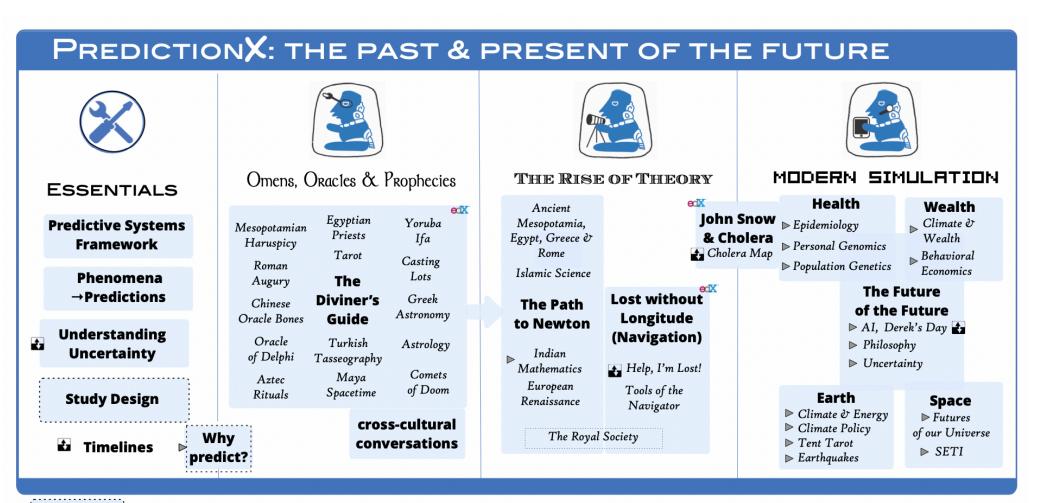


Alyssa A. Goodman

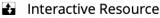
Robert Wheeler Willson Professor of Applied Astronomy • co-Director for Science, Radcliffe Insitute for Advanced Study

@AlyssaAGoodmar

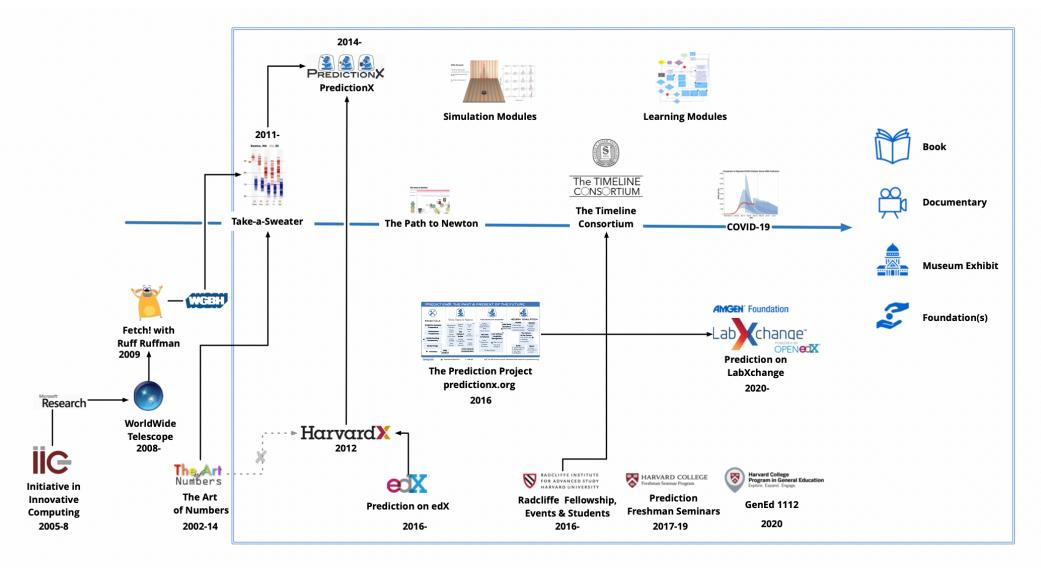
The Prediction Project





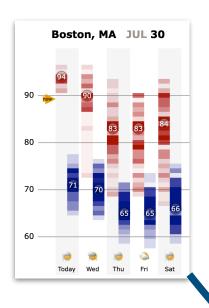


What's the Prediction Project & where did it come from?



...includes >30 Harvard Faculty interviews; created in collaboration with dedicated staff at HarvardX, Bok Center, GenEd, Freshman Seminar, Radcliffe, Aeon Timeline, and participants from ~20 academic and cultural institutions

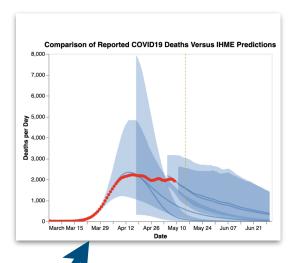
Take-a-Sweater






predictionx.org

IHME COVID-19



The Path to Newton



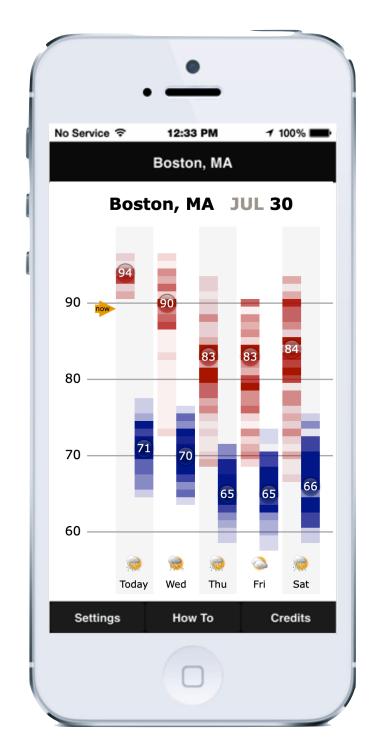
Explanation

Prediction

Data

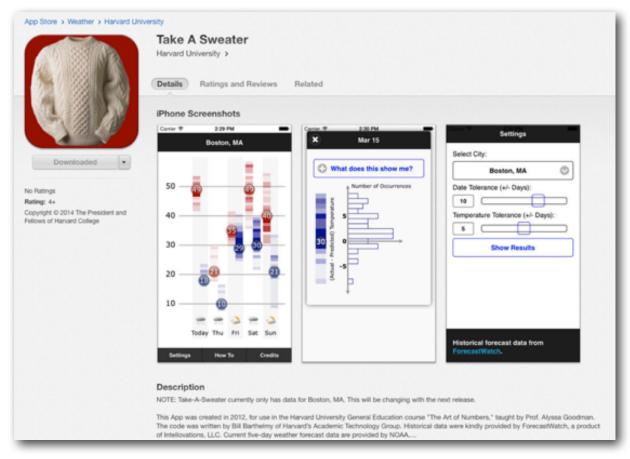
The Prediction Project





"Take A Sweater"



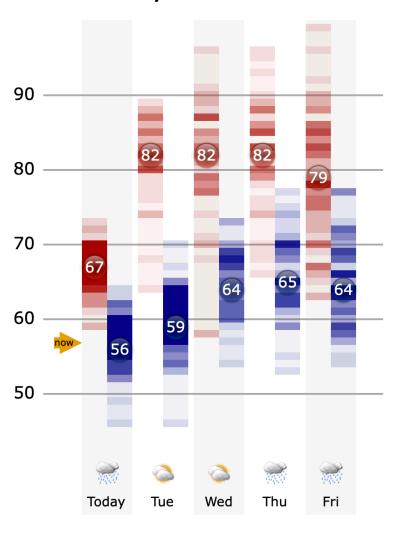


takeasweater.com



Forecasting Uncertainty

Boston, MA MAY 25

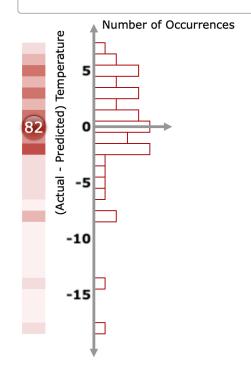


[demo]

Histogram MAY 26

What does this show me?

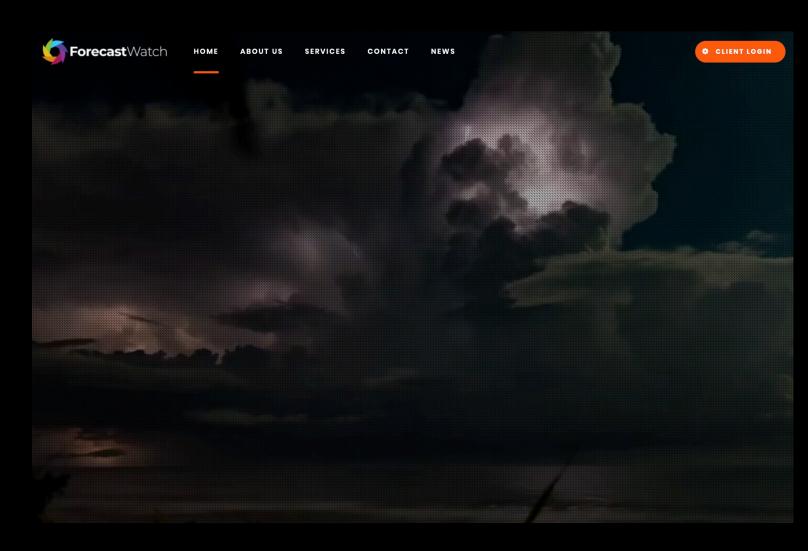
The graph below shows a sample "distribution" of how far off temperature predictions have been in the past. Perfect predictions give zero as a difference value. The shaded bars just summarize the graph: the darker the shaded bar, the more predictions fell in that difference zone.





The Cost of Uncertainty

forecastwatch.com



also: uncertainty and risk are not the same —more on that later...

The Cost of Uncertainty depends on the cost of being wrong.


Beheading (ancient oracles)

People die (pandemics)

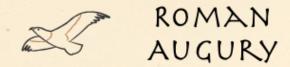
World Ends (climate change)

Don't get tenure (astrophysics)


GenEd 1112, Spring 2020

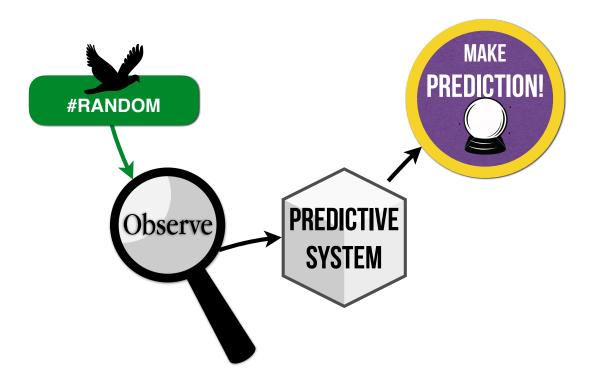


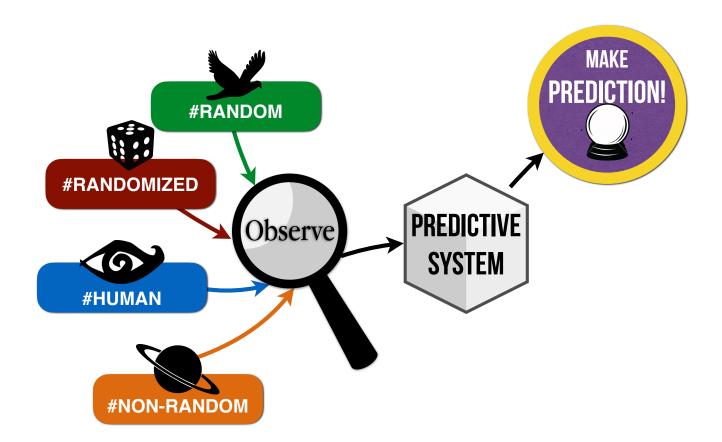





"Senior political officials of the Roman state had to take auspices before any major political event like elections." —Emma Dench







#NON-RANDOM



#RANDOMIZED



lfa

#HUMAN



Egyptian "Bobble Head"

#RANDOM

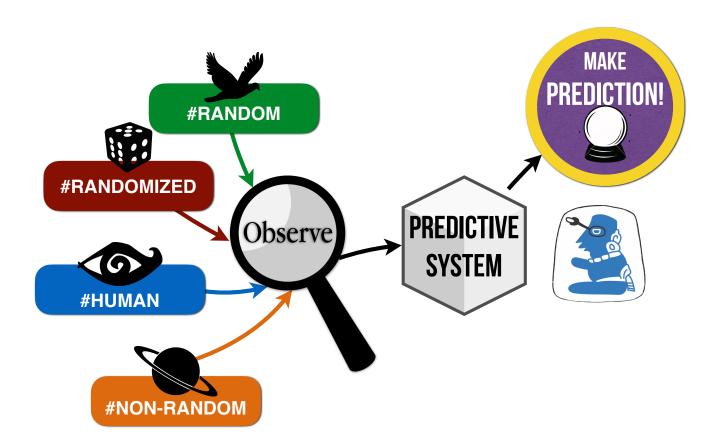


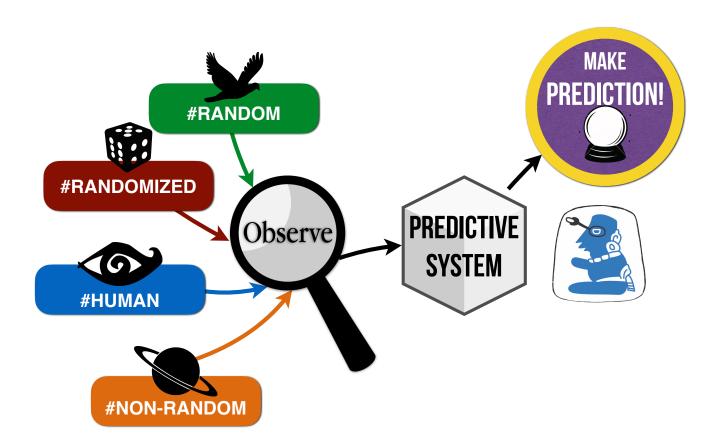
Comets of Doom

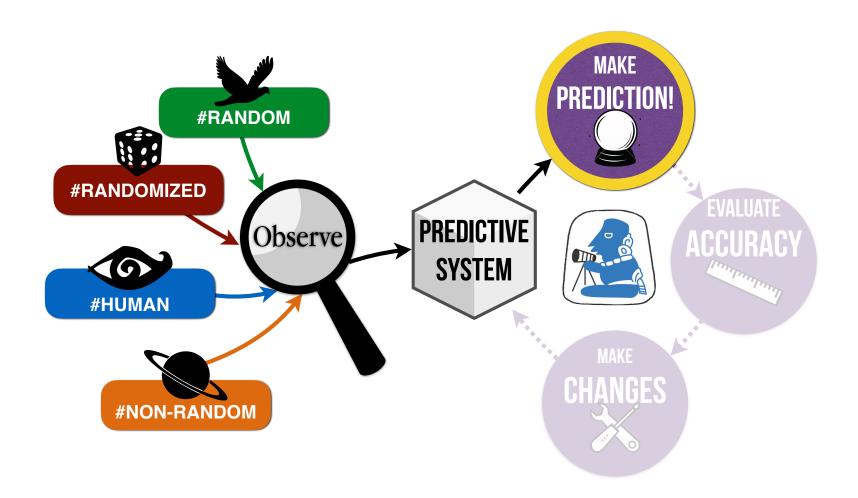


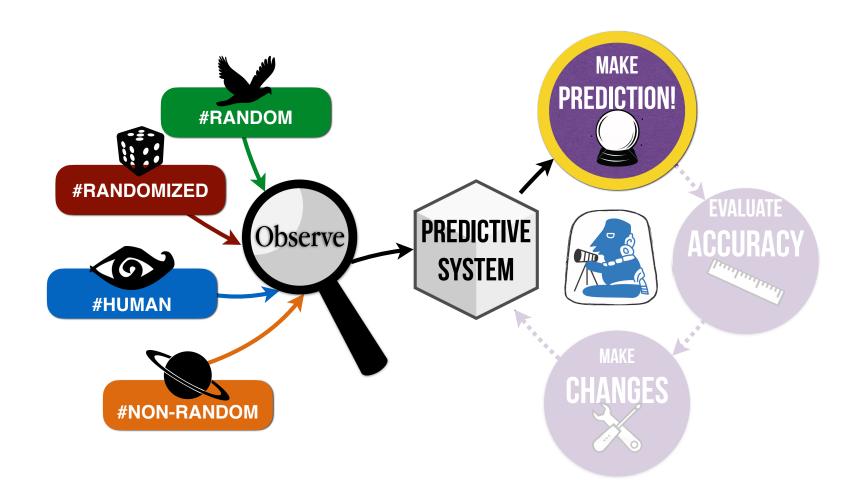
#HUMAN

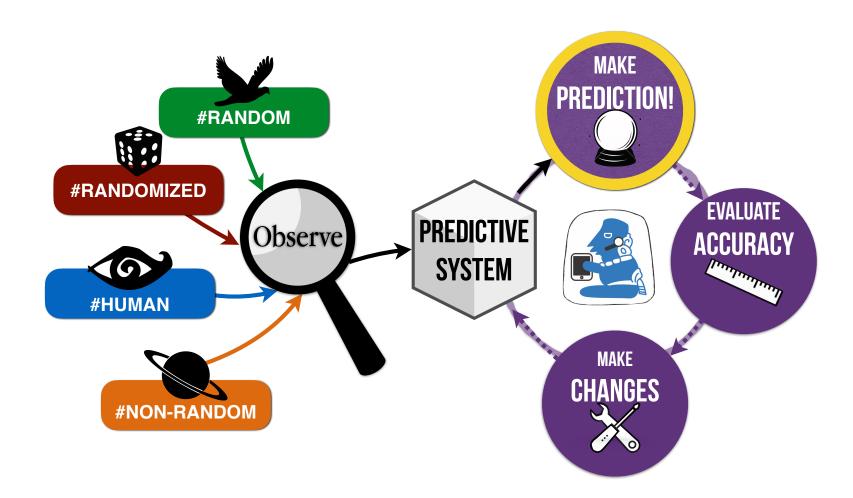
Ancient Egyptian Divination, featuring Prof. Peter der Manuelian (Harvard Semitic Museum)

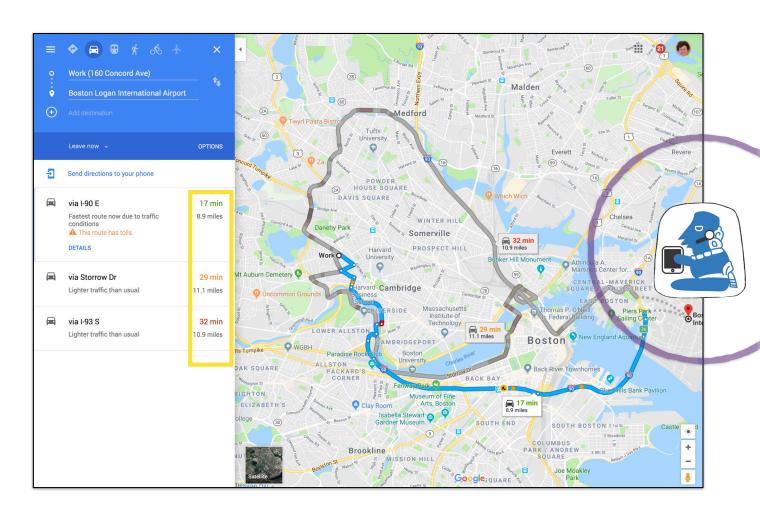






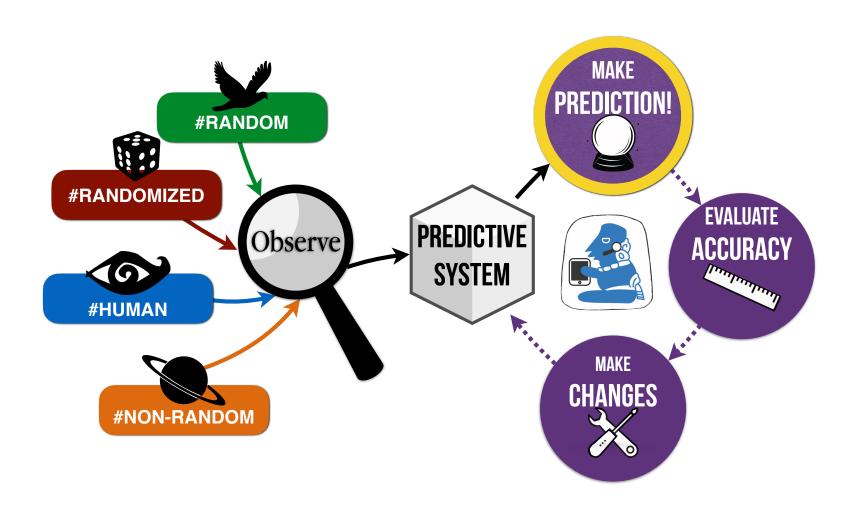






"Most companies who do live traffic compare their predictions against actual time in traffic to tune their algorithms and data sources. The likely result of this is that the companies who have access to the best usage data ... are likely to end up with the best predictions in the medium to long term."

Framework for Predictive Systems



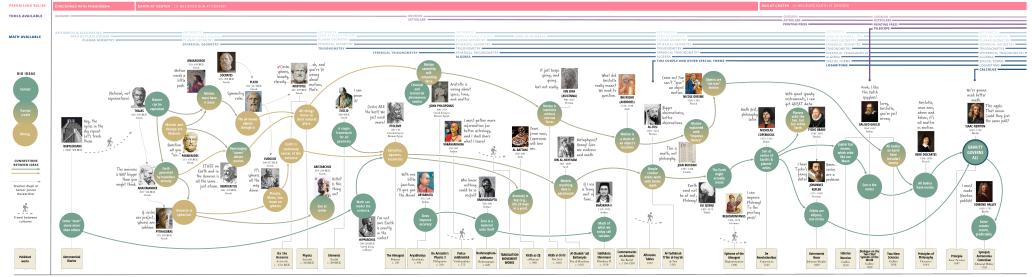


The "Rainbow"

Phenomenon Observation* Data Rule Theory Explanation Prediction

The Path to Newton



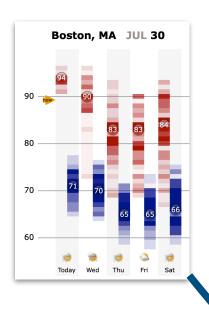


The FUTURE of the Future

20th century

Phenomenon Observation Data Rule Theory Explanation Prediction
--

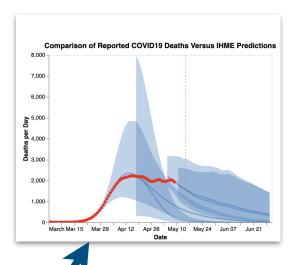
Take-a-Sweater






predictionx.org

IHME COVID-19



The Path to Newton



Explanation

Prediction

Data

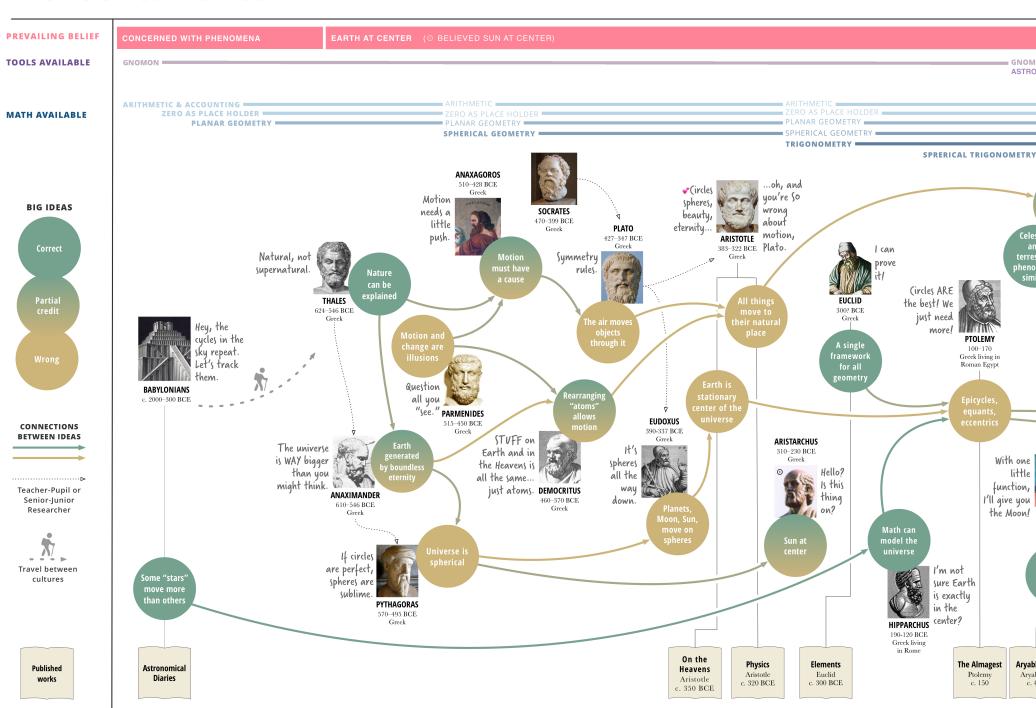
"When Knowledge Conquered Fear"

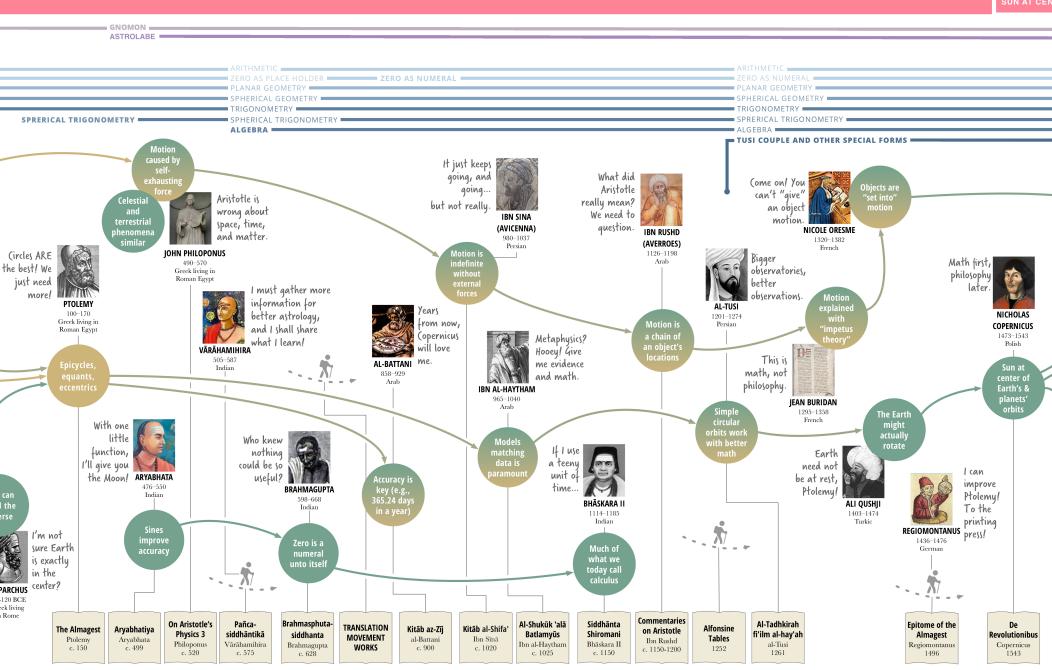


"When Knowledge Conquered Fear" is the third episode of the American documentary television series Cosmos: A Spacetime Odyssey. It premiered on March 23, 2014 on Fox, and premiered on March 24, 2014 on National Geographic Channel. [Wikipedia]. IMDB link Reproduced without permission—please do not distribute.

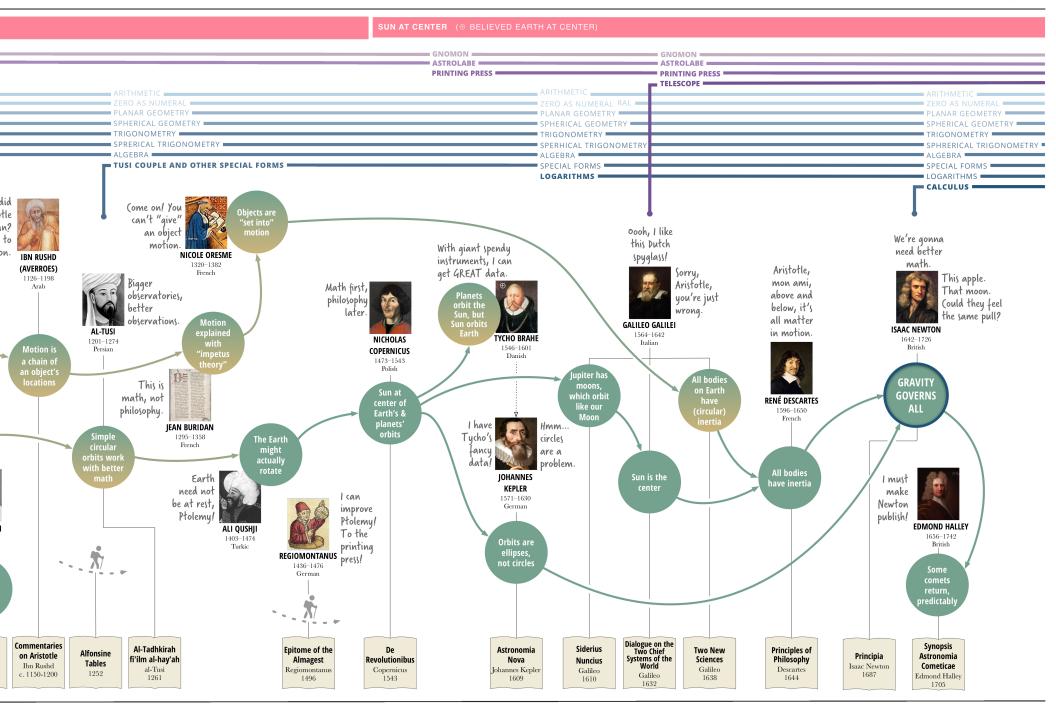


The Path to Newton

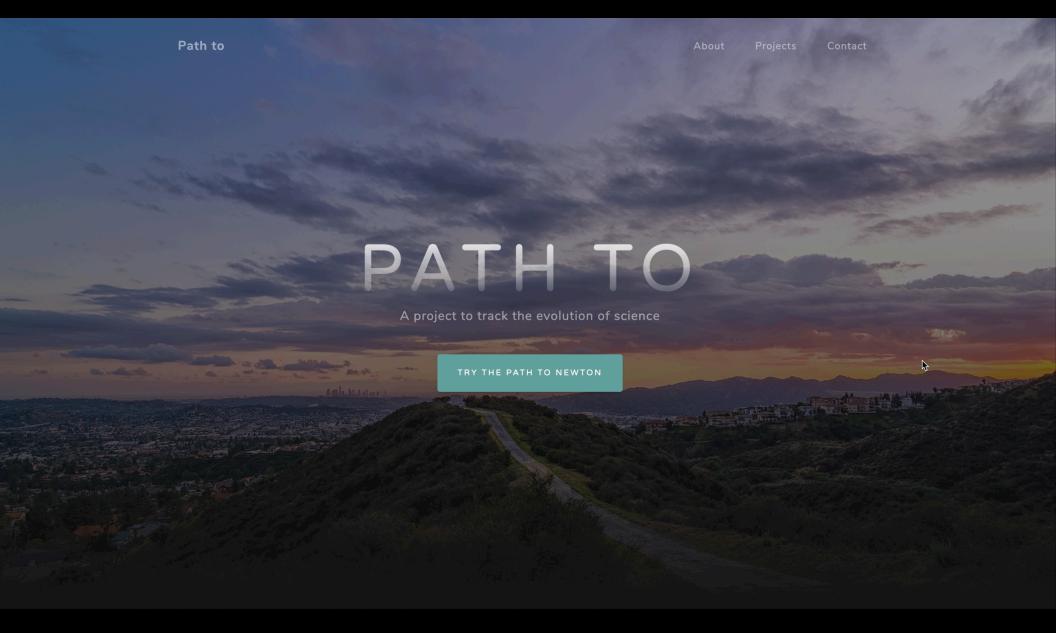









path-to.org



coming soon: The Path to Darwin from Prof. Immaculata De Vivo, special Harvard Library site, and more.


Take-a-Sweater






predictionx.org

IHME COVID-19



The Path to Newton



Explanation

Prediction

Data

Opinion

No One Knows What's Going to Happen

Stop asking pundits to predict the future after the coronavirus. It doesn't exist.

Bv Mark Lilla


Dr. Lilla is a professor of humanities at Columbia.

May 22, 2020




The best prophet, Thomas Hobbes once wrote, is the best guesser. That would seem to be the last word on our capacity to predict the future: We can't.

But it is a truth humans have never been able to accept. People facing immediate danger want to hear an authoritative voice they can draw assurance from; they want to be told what will occur, how they should prepare, and that all will be well. We are not well designed, it seems, to live in uncertainty. Rousseau exaggerated only slightly when he said that when things are truly important, we prefer to be wrong than to believe nothing at all.



Prediction versus Prophecy


Take-a-Sweater






predictionx.org

IHME COVID-19



The Path to Newton



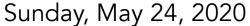
Explanation

Prediction

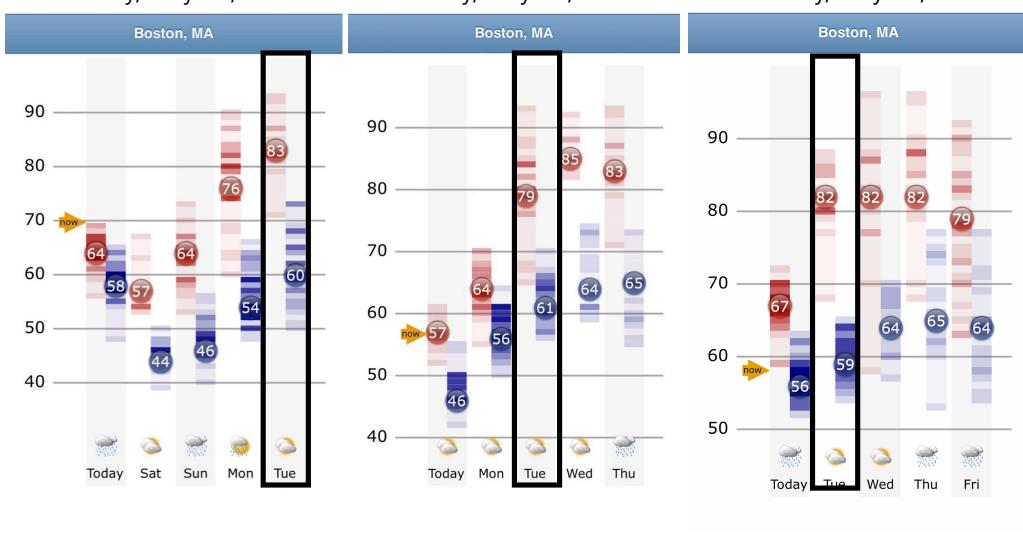
Data

May 26, 2020 weather for Boston, predicted in the past...





Monday, May 25, 2020



from takeasweater.com


May 26, 2020 weather for Boston, predicted in the past...


Friday, May 22, 2020

Sunday, May 24, 2020

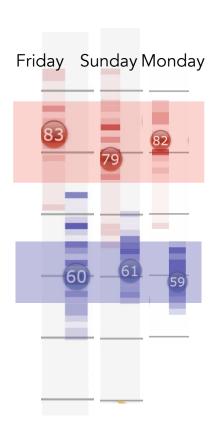
Monday, May 25, 2020





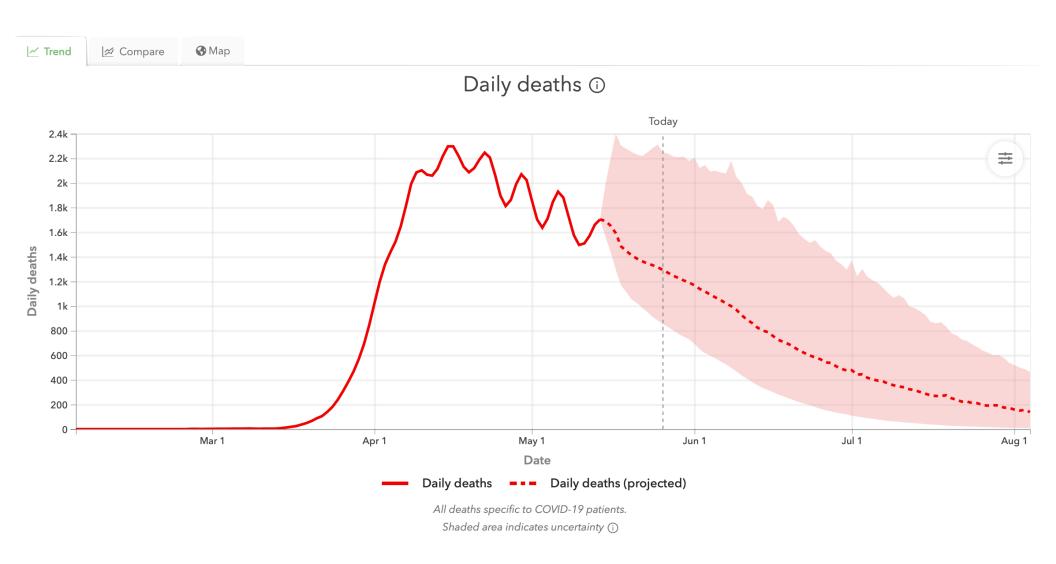


May 26, 2020 weather for Boston, predicted in the past...

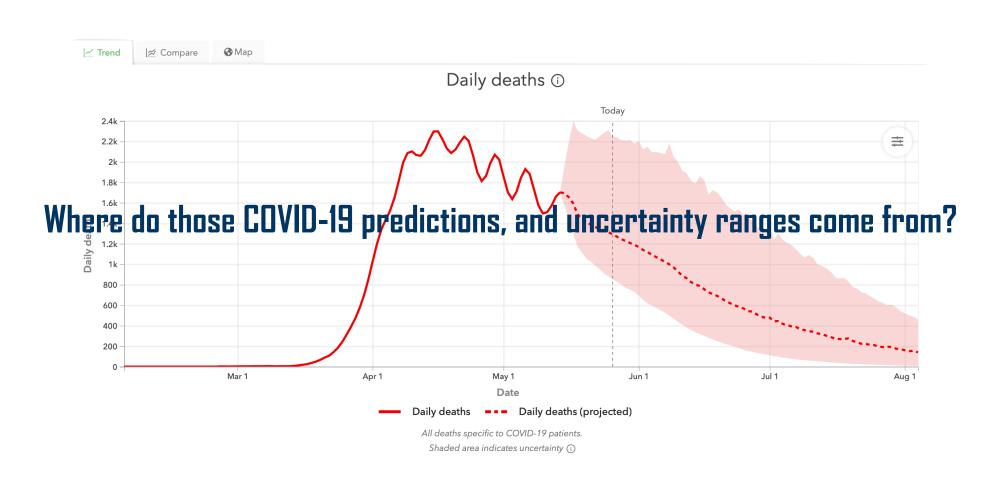


Predictions ~fall within "expected" uncertainty ranges.

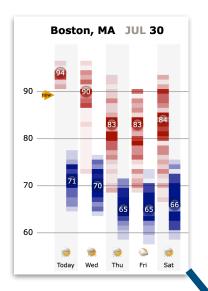
May 26, 2020 IHME forecast for US COVID-19 Daily Deaths, with Uncertainty



Predictions are shown with "expected" uncertainty ranges.



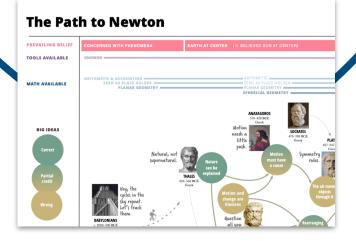
Take-a-Sweater



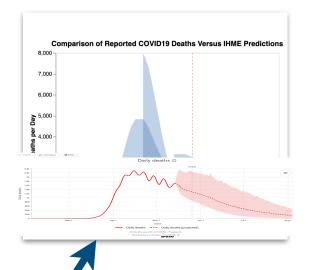


predictionx.org

The Path to Newton



IHME COVID-19



March 11, 2020 was definitely the most surreal day of my life teaching at Harvard, so far.

Prediction: Day 7

opening remarks on COVID-19 & plans for the rest of GenEd1119

quick review of outdoor Navigation Exercise



questions about "Prediction in Space & Time" re:Navigation, and Epidemiology

John Snow & Cholera (edX highlights & more)

Student research/discussion re:COVID-19 using survey at tinyurl.com/gened1112covid19

Modeling the spread of epidemics, and uncertainty

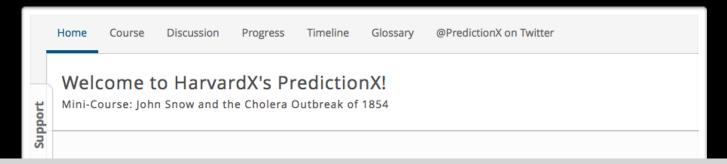
Bookkeeping SIR Models SEIR Models Agent-based models AI models

Prediction and decision in the face of **uncertainty**: COVID-19 and Harvard (discussions)

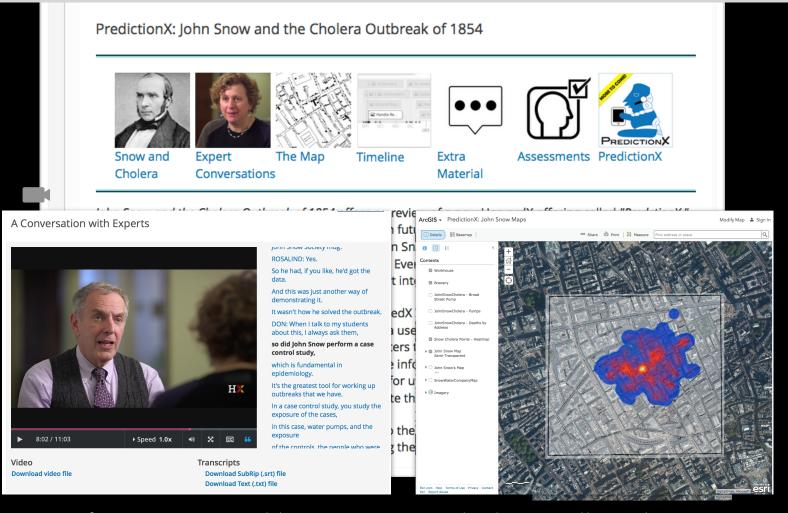
Logistics post-Spring-Break

Special Guest: geneticist **Dr. Immaculata DeVivo**, Professor in the Department of Epidemiology at the Harvard T.H. Chan School of Public Health and at Harvard Medical School



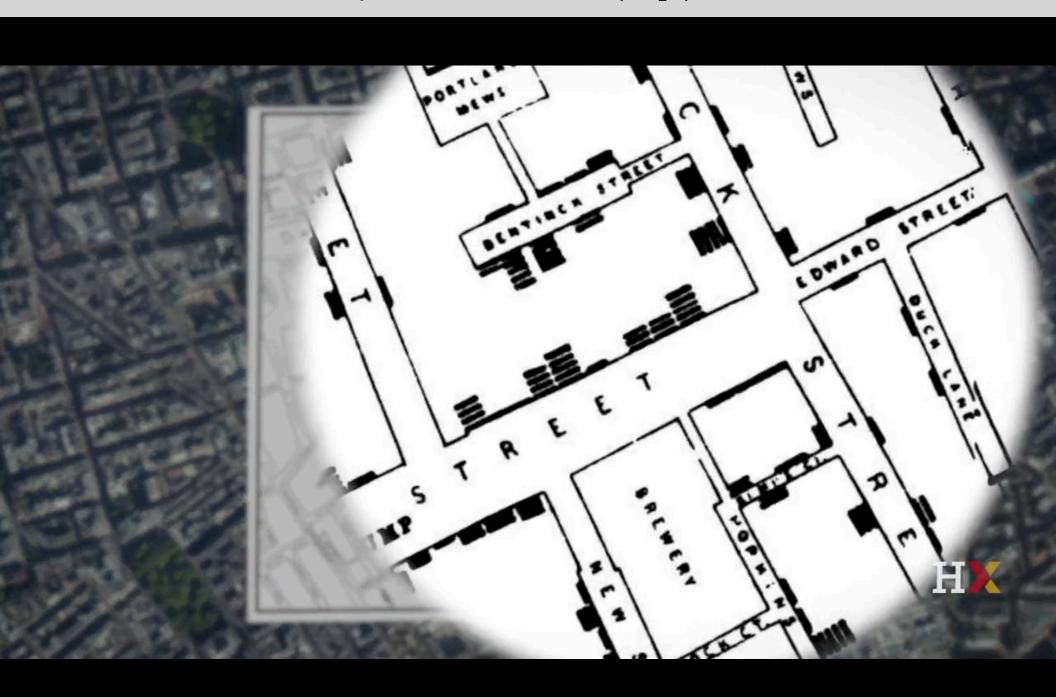


John Snow & Cholera (edX highlights & more)



featuring Don Goldmann, AG & Rosalind Stanwell-Smith

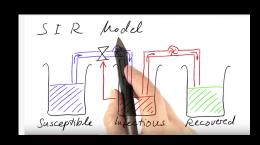
John Snow & Cholera (maps)



Modeling the spread of epidemics, and UNCERTAINTY

Bookkeeping e.g. (#infected) x (%fatal (age group, region))=probability of death

SIR Models (Susceptible-Infected-Removed)



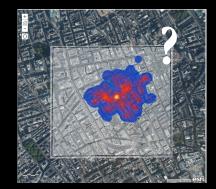


SEIR Models

like SIR, but allowing for "Exposed" uninfected group

Agent-based models

account for spatial & behavioral factors...



AI models

e.g. Blue Dot prediction

Modeling the spread of epidemics, and UNCERTAINTY

Bookkeeping for COVID-19: consider a x b x d

a:Probability of exposure = high

b: Probability of any symptoms = medium

c: also consider probability of diagnosis at all = medium/high

d: Probability of "death," see below

a: 0.7 (70%)

b: 0.2 (20%)

c: 0.7 (70%)

d: 0.002 (0.2%)

 $a \times b \times d = 0.03\%$

Age of Coronavirus Deaths

COVID-19 Fatality Rate by AGE:

*Death Rate = (number of deaths / number of cases) = probability of cases = probability of cases) = probability of cases = probability of cases) = probability of cases = probability of cas

AGE	DEATH RATE confirmed cases	DEATH RATE all cases
80+ years old	21.9%	14.8%
70-79 years old		8.0%
60-69 years old		3.6%
50-59 years old		1.3%
40-49 years old		0.4%
30-39 years old		0.2%
20-29 years old		0.2%
10-19 years old		0.2%
0-9 years old		no fatalities

update—this simple estimate from 3/11/20 gives ~100K deaths for US, which ~is the actual value for 5/26/20

nedical conditions (comorbidities)

e-existing ("comorbid") medical conditions had a case fatality rate of 0.9%. Pretients at higher risk of dying from a COVID-19 infection are:

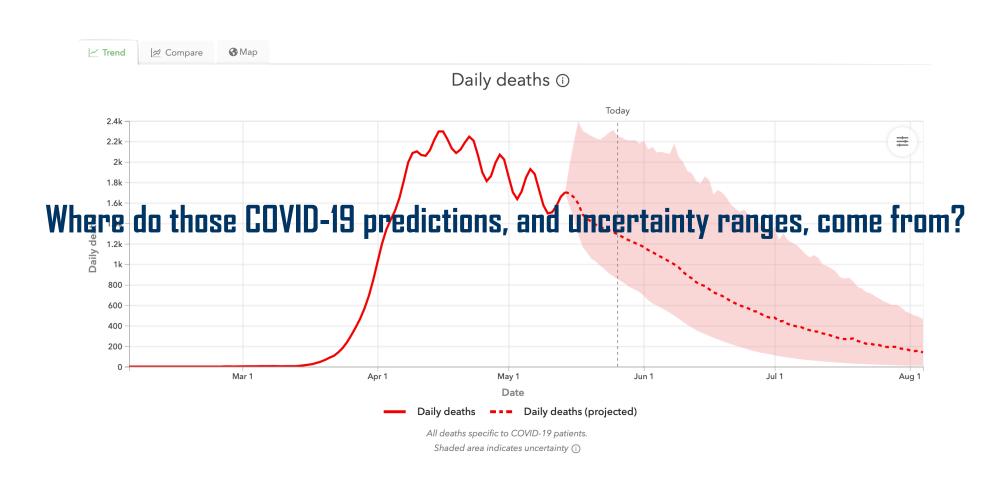
e by COMORBIDITY:

eaths / number of cases) = probability of dying if infected by the virus (%).
nding on pre-existing condition. The percentage shown below does NOT
ihare of deaths by pre-existing condition. Rather, it represents, for a patient

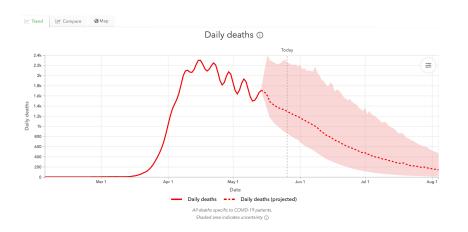
with a given pre-existing condition, the risk of dying if infected by COVID-19.

PRE-EXISTING CONDITION	DEATH RATE confirmed cases	DEATH RATE all cases
Cardiovascular disease	13.2%	10.5%
Diabetes	9.2%	7.3%
Chronic respiratory disease	8.0%	6.3%
Hypertension	8.4%	6.0%
Cancer	7.6%	5.6%
no pre-existing conditions		0.9%

*Death Rate = (number of deaths / number of cases) = probability of dying if infected by the virus (%). The percentages do not have to add up to 100%, as they do NOT represent share of deaths by condition.

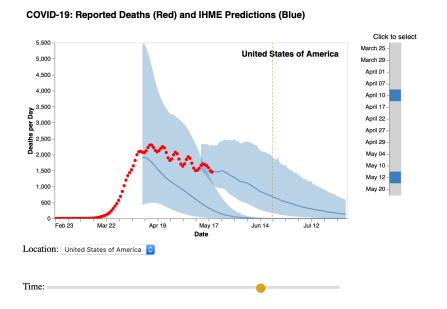


Where do those COVID-19 predictions, and uncertainty ranges, come from?



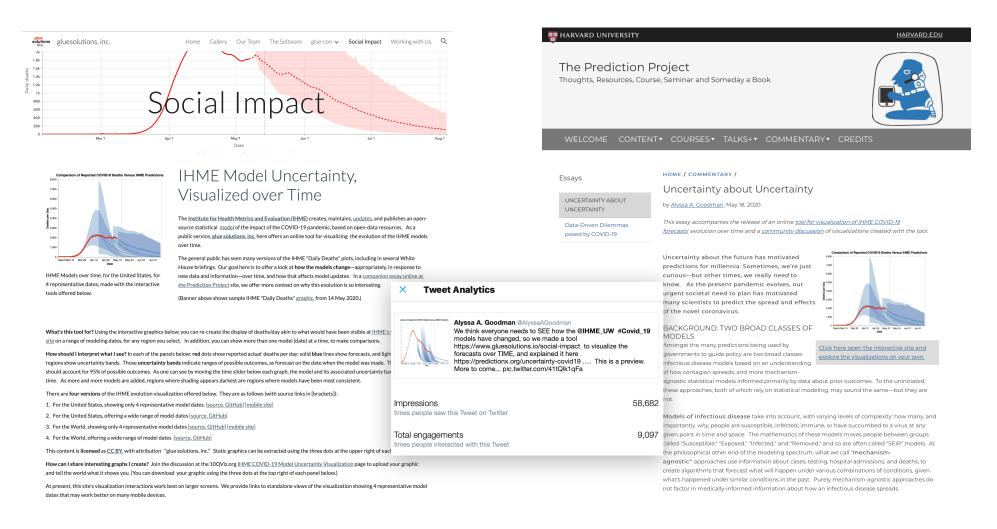
covid19.healthdata.org/ united-states-of-america

And how uncertain are the uncertainties?




gluesolutions.io/ social-impact

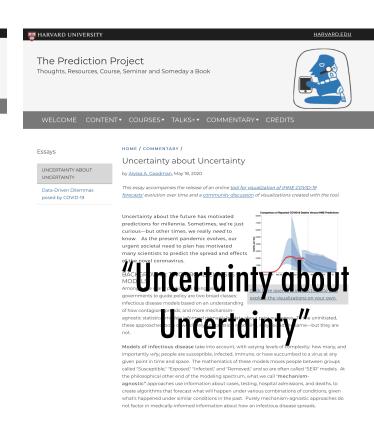
Where do those COVID-19 predictions, and uncertainty ranges, come from?











Coming next: "Risk & uncertainty not the same."

HISTORY OF PANDEMICS HISTORY OF PANDEMICS spread across the world, infectious Antonine Plague 165-180 5M diseases have been a constant companion. Even in this modern PAN-DEM-IC (of a disease) prevalent over Plague of Justinian 541-542 30-50M what-i-learned-from-Japanese Smallpox Epidemic 735,737 1M era, outbreaks are nearly constant. a whole country or the world. Here are some of history's most Black Death (Bubonic Plague) 200M deadly pandemics, from the Antonine Plague to COVID-19. THROUGHOUT HISTORY, as humans Death toll spread across the world, infectious Antonine Plague 165-180 5M diseases have been a constant 17th Century Great Plagues 3M Plague of Justinian 541-542 30-50M companion. Even in this modern era, outbreaks are nearly constant. Japanese Smallpox Epidemic 735-737 1M -18th Century Great Plagues 600K Here are some of history's most Black Death (Bubonic Plague) 200M Cholera 6 outbreak 1N 1347-1351 deadly pandemics, from the Antonine Plague to COVID-19. Throughout the 17th and 18th centuries, a series of Smallpox 56M 1400 "Great Plagues" routinely 1520 1450 ravaged cities across Europe. 1500 HIV/AIDS 25-35M 17th Century Great Plagues 3M 1600 1600 1650 18th Century Great Plagues 600K 1700 1725 1750 1775 Cholera 6 outbreak 1M **DEATH TOLL** [HIGHEST TO LOWEST] 1817-1923 200M Black Death (Bubonic Plague) The Third Plague 12M 1825 1850 Spanish Flu 40-50M Yellow Fever 100-150K 1918-1919 LATE 1800s Russian Flu 1M 1889-1890 1900 1925 HIV/AIDS 25-35M 1981-PRESENT Asian Flu 1.1M 1950 Hong Kong Flu 1M March to May 2020 2000 **SARS** 770 Swine Flu 200K 2002-2003 **MERS 850** 2009-2010 Ebola 11.3K 2012-PRESENT 2014-2016 VISUAL CAPITALIST COVID-19 23.1K 2019-MAR 26 2020* [ON-GOING]

BUT...let's do the RISK calculation properly

18th Century Great Plagues

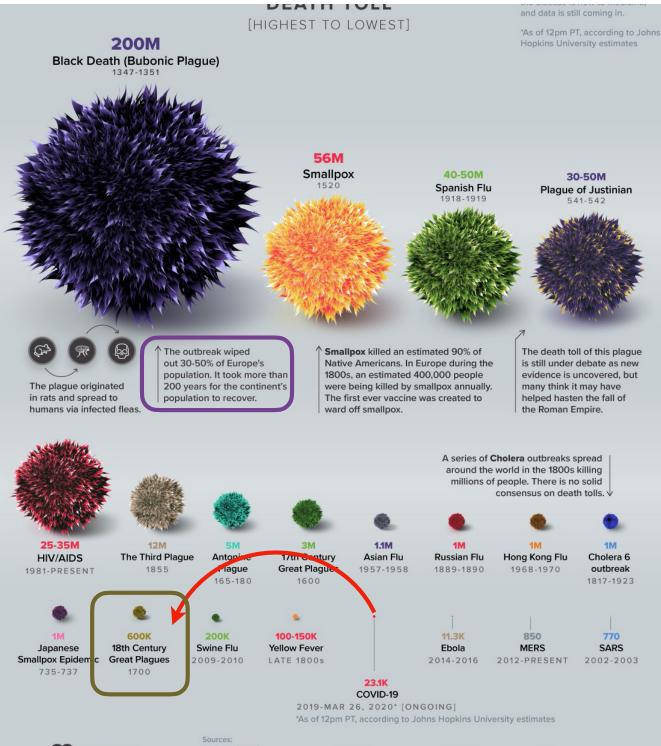
600K in 1750 800 million/600K= 1 person in 1,300 dead

COVID-19

300K (so far) in 2020 8 billion/300K= 1 person in 27,000 dead

So, per capita, the risk of dying from the 18th Century Great Plague was 27,000 / 1,300 = 20x worsethan COVID-19 (so far).

And that was for a relatively "mild" plague.





CDC, WHO, BBC, Historical records, Johns Hopkins University



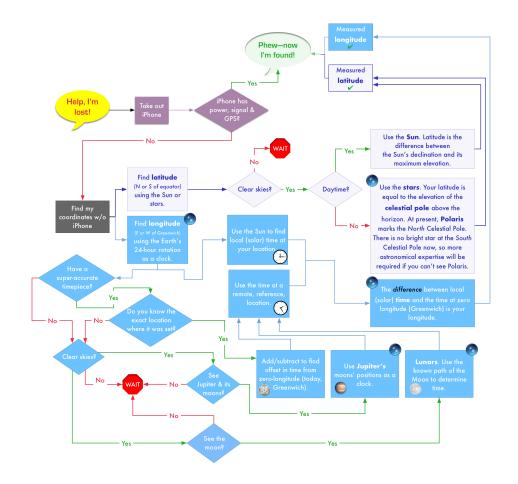


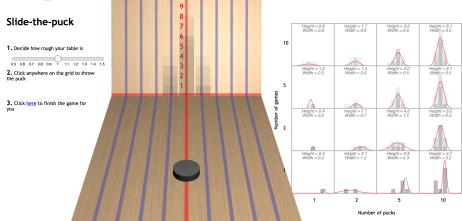





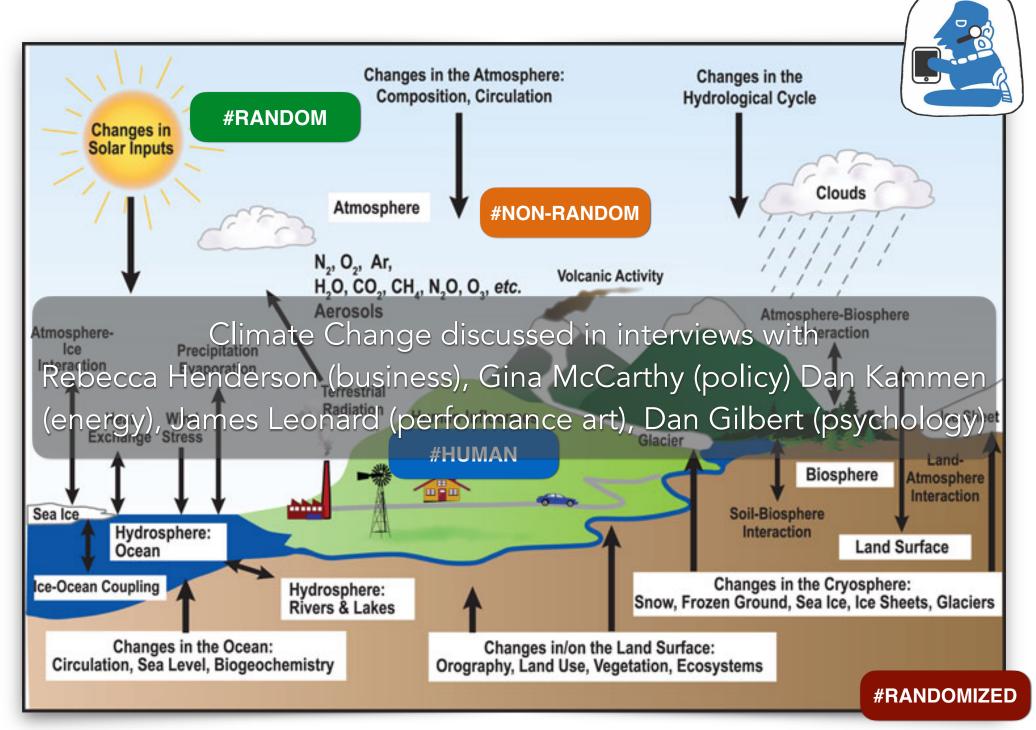


predictionx.org





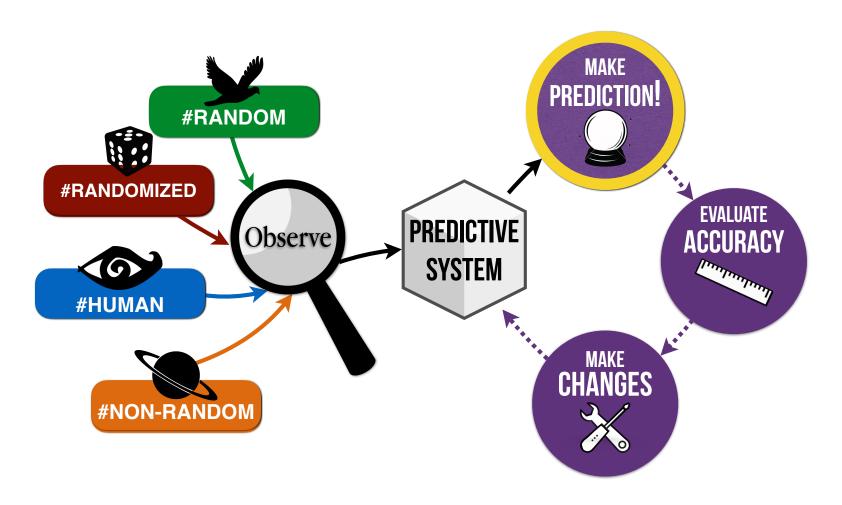




blogs.scientificamerican.com/the-curious-wavefunction/are-more-accurate-climate-change-models-worse



Framework for Predictive Systems



Which parts of PredictionX interest you most?

PREDICTIONX: THE PAST & PRESENT OF THE FUTURE MODERN SIMULATION Omens, Oracles & Prophecies THE RISE OF THEORY **ESSENTIALS** Health Wealth Ancient John Snow Egyptian ▶ Epidemiology Climate & Yoruba Mesopotamia, **Predictive Systems** Mesopotamian Priests & Cholera Ifa Egypt, Greece & Wealth Haruspicy Framework ▶ Personal Genomics Cholera Map Rome ► Behavioral Tarot Casting Roman ▶ Population Genetics Economics Islamic Science Phenomena Lots Augury The The Future →Predictions Lost without Diviner's Greek Chinese The Path of the Future Astronomy Longitude Oracle Bones Guide to Newton AI, Derek's Day Understanding (Navigation) Oracle Turkish Astrology ▶ Philosophy Uncertainty Indian of Delphi Tasseography ▶ Uncertainty Mathematics Help, I'm Lost! Comets Maya Aztec European of Doom Tools of the Spacetime Rituals **Study Design** Earth Renaissance Space Navigator ▶ Climate & Energy ▶ Futures cross-cultural ▶ Climate Policy of our Universe The Royal Society ▶ Tent Tarot conversations **L** Timelines ▶ SETI predict?

▶ video(s)

Coming Soon

Interactive Resource

▶ Earthquakes

ex on edX as mini-course, otherwise find material via predictionx.org





















LEARNERS

Use LabXchange to enhance your personal learning experience. Explore the library and engage with a supportive learning community.

EDUCATORS

Use LabXchange to grow as an educator. Help others discover science with our flexible content creation tools. Create classes for groups of learners, and guide their progress.



So many thanks!

Newton's Principia

(the real one from 1687)



HarvardX (especially Drew Lichtenstein, Jais Brohinsky, Colin Fredericks, Annie Valva, Mirac Suzgun, Bharat Anand, and Rob Lue)

GenEd TFs (Michael Foley, Sana Sharma, Harshil Kamdar, Kevin Hong, Tanveer Karim)

Freshman Seminars (Ofrit Liviatan)

Harvard Libraries and Museums

LabXchange (Gaurav Vazirani, Rob Lue)

The Faculty (see predictionx.org/about)

The Radcliffe Institute (especially Becky Wassarman & Immaculata De Vivo)

The Academic Technology Group (especially Bill Barthelmy)

The Corporation

So many others, including Katie Peek, Howard Cutler, Curtis Wong, and F. Ortiz.



Alyssa A. Goodman

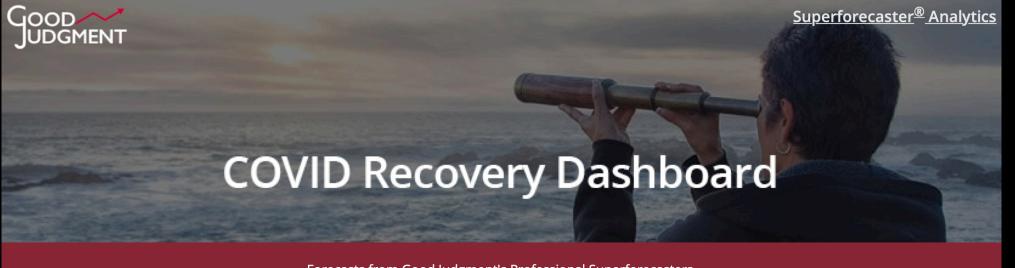
Robert Wheeler Willson Professor of Applied Astronomy • co-Director for Science, Radcliffe Insitute for Advanced Study

@AlyssaAGoodmar

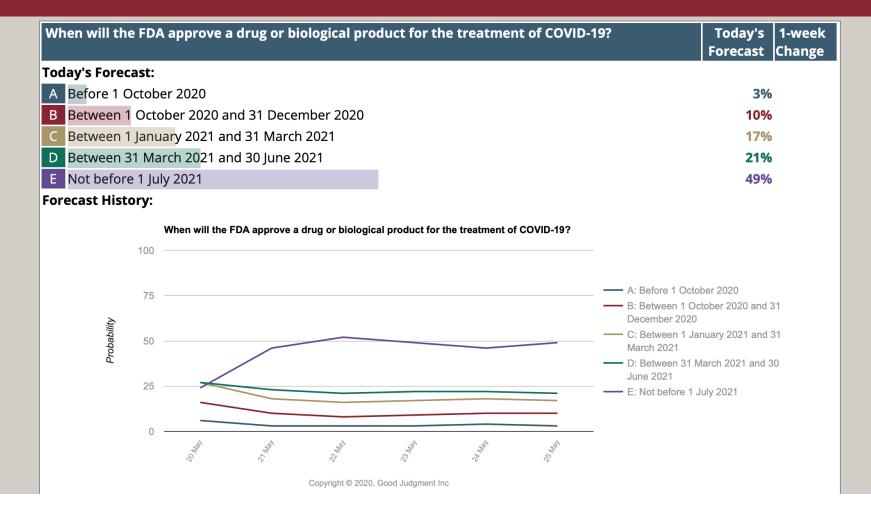
Next few slides show some "Answers" to a few questions submitted in advance of the talk (not shown live)

"This spring, faculty members had essentially 10 days to pivot from their normal pedagogy to online teaching, and as a result, they were pressed to master new technology and to adapt their classes very very quickly," he said. "If we are online in the fall, it will be with courses — at least a majority of courses — that have been designed to be taught online."

https://www.thecrimson.com/article/2020/5/24/harvard-coronavirus-bacow-fall-planning/



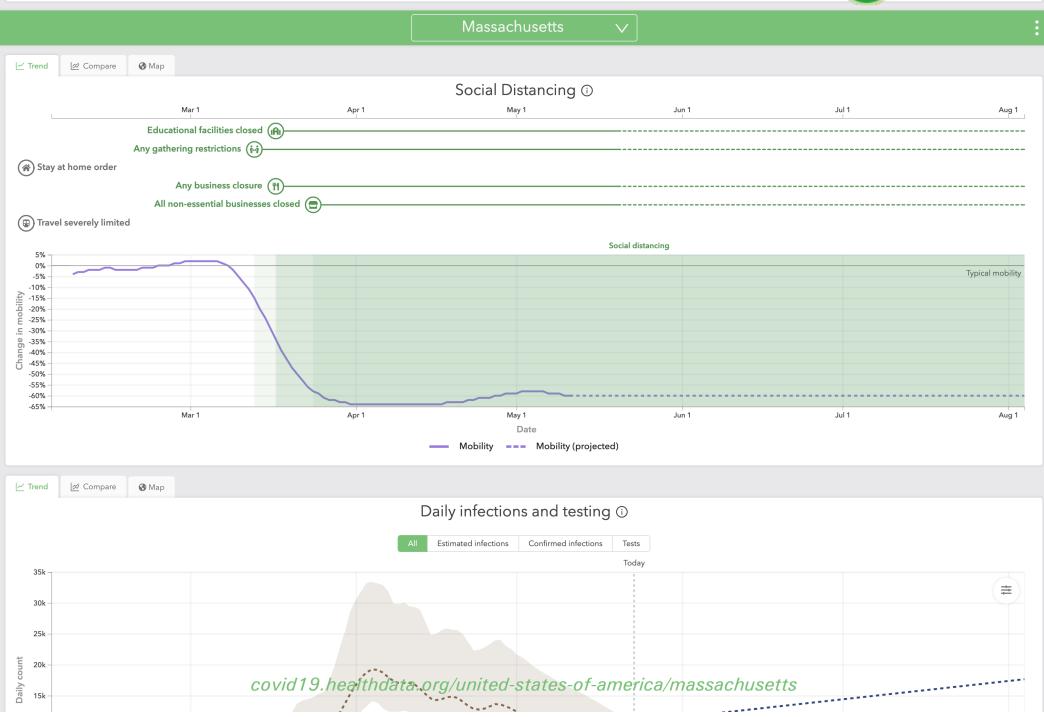
Forecasts from Good Judgment's Professional Superforecasters. Probability values are updated daily at 7:00AM US Eastern time.



Last updated May 20, 2020 (Pacific Time).

FAQ | Update Notes | Article

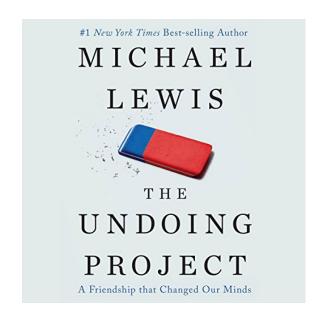





Highly recommended books on



the signal and to PENGUIN A UNIVERSIDATE AND THE NOISE predictions fail—and the but some don't the noise and nate silver noise and mike Chamberlain





(your textbook)

Behavioral Economics

AI & Economics